

MUCH MORE ADVANTAGES WITH ERA 9.30 | 9.40





TECHNICAL DATA

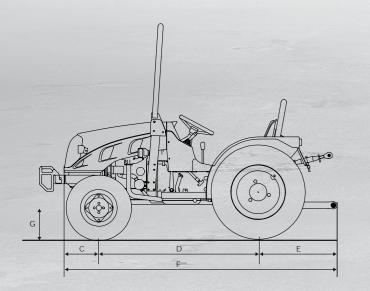
ERA 9.30 | 9.40

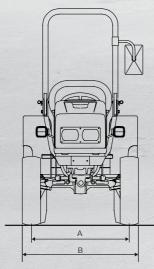


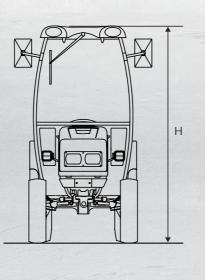
		A Wheel track min/max mm.	B Width min/max mm.
Front	6.5/80-12	865 - 1109	1030 - 1274
Rear	250/80-18	865 - 1107	1105 - 1347
Front	23x8.50-12	959 - 1045	1167 - 1253
Rear	280/70-18	867 - 1065	1149 - 1347
Front	7.00-12	925 - 1109	1120 - 1304
Rear	300/70-20	873 - 1227	1159 - 1513
Front	25x8.50-14	961 - 1017	1174 - 1230
Rear	36x13.50-15	991	1372

TRACTOR DIMENSIONS ERA (mm):

ERA 9.30	316	1470	730	2516	252	1940
ERA 9.40	316	1553	730	2599	252	1940







CHASSIS	Rigid frame with steering wheels				
ENGINE	Indirect inject	tion Diesel			
Manufacturer	Lombardini				
Model	LDW 1003 LDW 1404				
Number of cylinders	3	4			
Displacement cm3	1028	1372			
Suction	Natural	Natural			
Power KW/HP	19,2 / 26,1	25,3 / 34,4			
Nominal speed (rpm)	3400	3400			
Maximum tractor torque (Nm/rpm)	60 / 2200	83 / 2200			
Cooling	Water				
Tank capacity (It)	26				
TRANSMISSION	24 speeds synchronized gearbox (12 FWD and 12 REV) with synchronized reverser				
CLUTCH	Dual-plate with pedal control for gearbox - Hand lever control for the PTO				
DIFFERENTIAL LOCK	Rear with mech	anical control			
RONT AXLE	Steering portal axle				
REAR AXLE	With epicyclic re	eduction units			
DRIVE	4-wheel drive with disengageable front axle				
REAR POWER TAKE-OFF	Independent from the gearbox, 540 r.p.m. a	and synchronized with forwarding speeds			
Engagement control	Mechanical				
HYDRAULIC SYSTEM					
Flow rate to the hydroguide, the lift and the distributors (lt/min.)	21,7				
Maximum hydraulic pressure (bar)	110				
DISTRIBUTORS	Mechanical control				
Rear (standard)	1 double acting				
Rear (in addition)	1 single acting and 1 double acting with float or 2 double acting (Hydraulic lift by rams) 1 single acting or 1 double acting (Draft and position control)				
ELECTRIC SYSTEM	Voltage: 12 V - Battery: 45 Ah - Alternator: 30 A				
REAR LIFT	Standard: by two external rams - Optional: draft and position control				
Three-point hitches	Standard cou	plers cat. 1			
hree-point tie bar	With manual adjustment				
ifting capacity at the end of the arms kg	700				
FRONT LIFT (optional)	With front and under-belly PTO at 2000 r.p.m.				
SEATS with safety belts	Standard: Padded, damper, adjustable firmness and position - Optional: 'Kab Seating'				
SERVICE BRAKES	Oil immersed multidisc				
Parking brake	Acting on the s	ervice brakes			
STEERING	With hydrostatic steering, acting on the front wheels				
SAFETY					
Roll-bar frame (standard)	Front, homologated				
Cabin (optional)	"Homologated and sound-proof. roof with external air intake, ventilation and heating system, windshield and rear glass (can be opened)"				
CONSOLE	Instrument panel with: chrono-tacho-gyrometer, water the	rmometer, oil pressure warning light and acoustic alarm			
YRES (standard)	Front: 6.5/80-12 *	Rear: 250/80-18			
Optional	Front: 23x8.50-12 * Rear: 280/70-18 - Front: 7.00-12 * Rear: 300/70-20 Front: 25x8.50-14 * Rear: 36x13.50-15 Garden				
REAR TOW HOOK (standard)	Adjustable	in height			
Optional	Rear	CEE			
WEIGHT OPERATIONAL					
With roll-bar (kg)	860	890			
With cabin (kg)	1010	1040			
ADDITIONAL OPTIONAL	Adjustable steering wheel, Under-belly PTO at 2000 r.p.m., Adju				
	Weinnis ku pri Walante tol				

 $oldsymbol{4}$

THE SERVICES



SPARE PARTS

A complete range of original spare parts, guaranteed directly by the manufacturer.



ASSISTANCE

A team of specialists, well prepared and available to assure an efficient and resolving service.



WARRANTY

A precise certainty for the customer's satisfaction: 2-year warranty included in the price.



LUBRICANTS

We recommends to use the original PowerLube lubricants.



BCS S.p.A.
Viale Mazzini, 161
20081 Abbiategrasso (Milano)
Tel. +39 02 94821
Fax +39 02 94960800
info@bcs-ferrari.it

www.pasqualiagri.it



